





# SPECIFICATION COMPARISON SHEET

#### General Information

General Information	Lon loanon com	ANIOON ONLL
Feature	Imported	Local Made
Application	External and Internal	External and Internal
LeadTimes	6-8 weeks	3-5weeks
Construction	Powdercoated extruded alumnium end caps to blades & stiles	Coloured Nylon end caps to blades and stiles
Warranty		
Construction	7 Years	(7)Years
Coating	7)Years	(7)Years
Colours		
Standard	Gloss White, Satin White, Birch White, Matt Black, and Silver (refer to swatch)	Gloss White, Satin White, Birch White, Black and Anodised (refer to swatch)
Wood Grains (surcharge)	Jarrah, Medium Cedar (refer to swatch) (+2 week lead time)	see reverse (ask for brochure) (+2 week lead time)
Custom Colours (surcharge)	Available list of 14 colours-see reverse (+2 week lead time)	Available- see reverse (+2 week lead time)
Paint Types		
Standard and Wood Look	Powdercoated	Powdercoated/Anodised
Custom Colour	Powdercoated	Powdercoated
Options		
Blade Sizes (mm) std charge	89 and _ 114	90 and 115
Blade sizes surcharged	63	60 and 150
Stile Types	60 x 28.4mm Flat only	Beaded (Flat- Optional)
Stile Design	Square or DMould (see reverse for diagrams)	Square or D Mould (see reverse for diagrams)
Tiltrod types T	"T" section Clearview bar	"T" section Clearview bar
Framing	L Frame, Z Frame and T posts (see reverse for diagrams)	L Frame, T posts and Angle (to create Z frame) optional
Fixed Panels	U channel top and bottom, Hand C sections included	U channel top and bottom ( H and C sections optional )
Hinges	Lift off hinge (flag hinge)	Hirline Hinge (fixed) and Pivot Hinge (optional must specify)
Special Shapes	Rake (unevensides) only	Rake (uneven sides) only POA
Locks and Bolts	FlushBolt, Key Lock and Door Handle with lock	Flush Bolt, Key Lock and Door Handle with lock
Stainless Steel Hardware	Provided as standard	Providedasstandard
Specifications		
Max WidthHinged Panel	(90 and 114) 1000mm/(63) 900mm	1000mm
MaxWidth Fixed/Slider Panel	(90 and 114) 1350mm/ (63) 1000mm	1350mm
Max Width- Bi Fold Panel	(90 and 114) 700mm/(63) 600	750mm
Max Width- Double hinged perpair of panels	1000mm	1000mm
Midrail required	Over 2000 mm drop	Over 2000mm drop
Second Midrail required	Over 3000 mm drop	Over 3000mm drop
Max Panel Height	3600mm	3600mm
Minimum panel width	400mm	400mm
Minimum Panel height	400mm for all applications	400mm for all applications





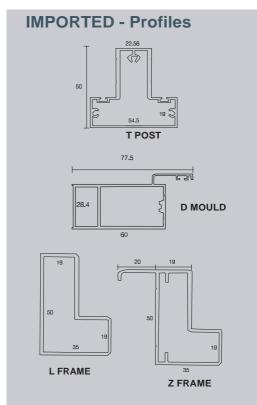





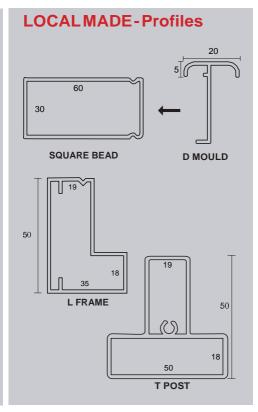
**ALUMINIUM SHUTTERS** 



## SPECIFICATION COMPARISON SHEET







## **IMPORTED CUSTOM COLOURS**

Classic Cream Cottage Cream

Deep Ocean Dune

Ironstone

Jasper Loft

Minor Red

Monument

Pale Eucalyptus Paperbark

Shale Grey

Surf Mist

Woodland Grey

## **LOCAL WOOD GRAIN CUSTOM COLOURS**

#### **AUSTRALIAN SPECIES**

Casuarina

Blush Cherry

Snow Gum

Australian Cedar

.larrah

Ironbark

Silky Oak

Blackbutt

### **EXOTIC SPECIES**

Chestnut

Teak

Kwila

American Oak

#### CONTEMPORARY FINISHES

Western Red Cedar

Wenge

Antique White

Weathered Timber



## LOCAL **CUSTOM COLOURS**

Anodic Grey Night Sky APO Grey Notre Dame Off White Barley Blue Ridge Olde Pewter **Bright White** Oyster Grey Bushland Pale Eucalyptus Charcoal Pandemonium Silver Charcoal Metallic Paper Bark Citi Pearl Pottery

Precious Silver Pearl

Cottage Green Primrose Deep Ocean River Gum Doeskin Sand Bank Dune Shale Grey Evening Haze Shoji White Hammersly Brown Stone Beige Hawthorn Green Storm Grey Headland Surf Mist Wedgewood Heritage Green Ironstone White Satin Jasper Wilderness Loft Wind Spray Magnolia Wizard Woodland Grey

Manor Red Monument

Classic Cream

Please ask about any other colours available.

